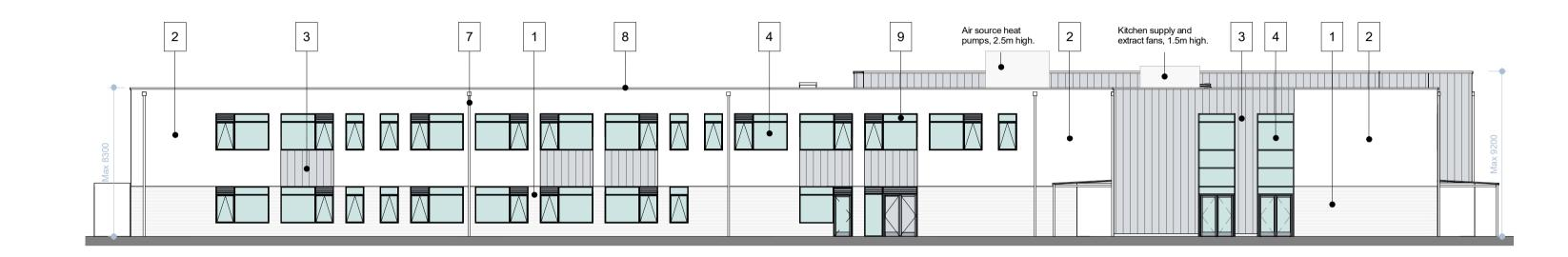


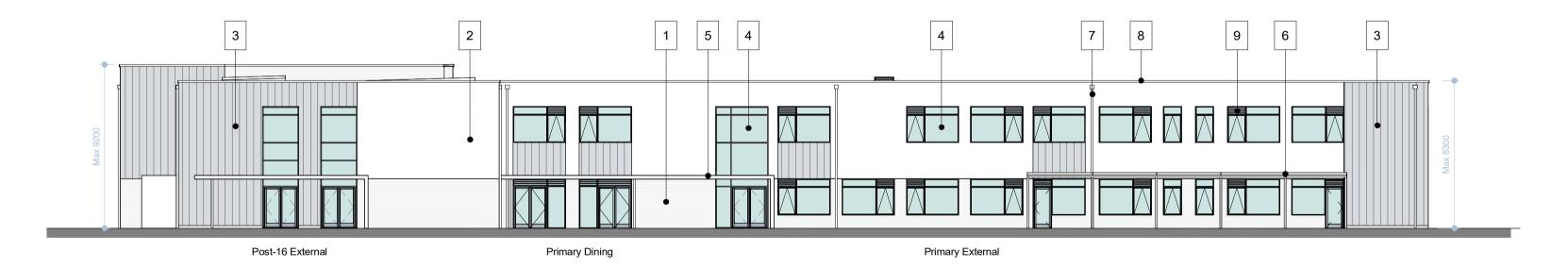
# **North West Elevation**

1 : 200



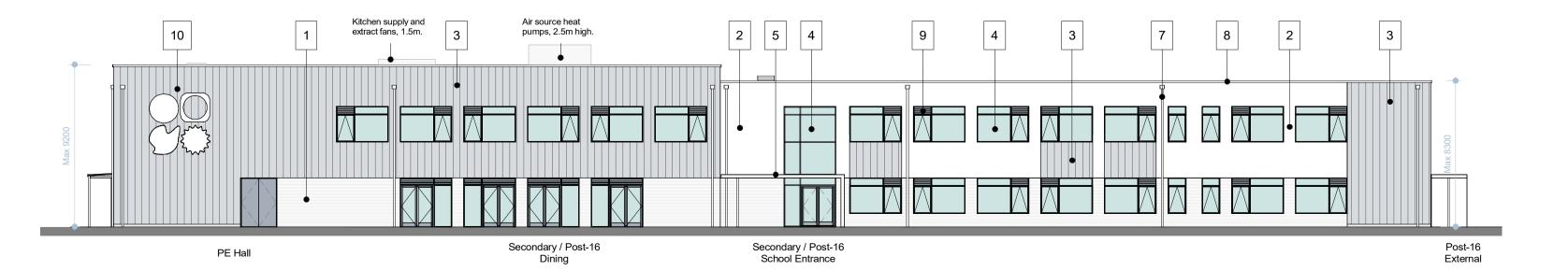
# **North East Elevation**

1:200



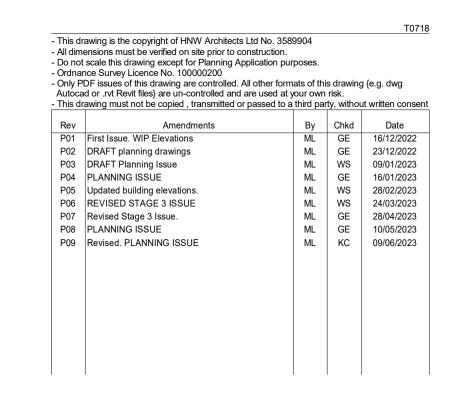
# **South East Elevation**

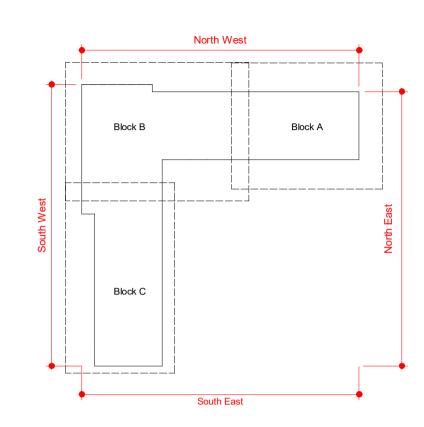
1 : 200



### **South West Elevation**

1 : 200





#### **Material Key**

1	Brickwork
2	Render
3	Aluminium Star Seam Cladding
4	External Windo

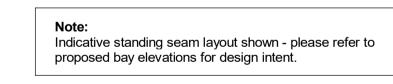
Curtain Walling
5 Entrance Canopy

6 Classroom Canopy
7 Pain Water Pine

7 Rain Water Pipe8 Parapet Coping

9 Louvre

10 School Signage




All external lighting and signage to be confirmed.

Refer to MEP Roof Services Layout. MEP layout to roof to be developed in Stage 4 with input from MEP consultant.

Type / finish / colour of all external materials to be confirmed.

Structural Engineer to advise regarding movement/deflection requirements to all external walls.

Fall restraint and collapsible edge protection to be



This page is intentionally left blanl